

Visit us online at pplelectric.com

Billing Summary

Charges:

Total Charges

Account Balance

Balance as of Mar 18, 2015

Total PPL Electric Utilities Charges

Automatic Bill Payment on Apr 6, 2015

Page 1

\$1,085.34

\$1.085.34

(Billing details on back)

\$0.00

\$1,085.34

\$1,085.34

Diplectific.comBill Acct. No.Due DateAmount Due10 Digit Acct12345-67891Auto Pay

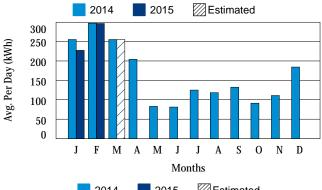
Your Electric Usage Profile

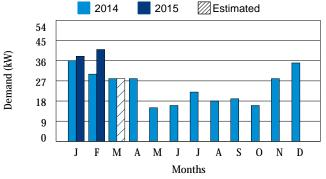
Service to: ABC COMPANY 123 MAIN ST Allentown, PA 18103



Your next meter reading is on or about Apr 14, 2015.

This section helps you understand your year-to-year electric use by month. Meter readings are actual unless otherwise noted.





Your Message Center

jj Peak Demand, 28.20 kW.

ü Before digging around your home or property, you should always call the state's One Call notification system to locate any underground utility lines. You can do this by simply dialing 811, which will connect you to the One Call system. Be safe and call 811 before you dig.

PPL Electric Utilities' price to compare for your rate is \$0.10121 per kWh. This changes the 1st of Mar, Jun, Sept, and Dec. Visit papowerswitch.com or www.oca.state.pa.us for supplier offers.

ü We were unable to read your meter this month. We estimated your bill based on your normal usage.

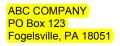
Payment Methods

8	Online at: pplelectric.com)	By phone: 1-800-342-5775 or call BillMatrix (service fee applies) at 1-800-672-2413 to pay using Visa, MasterCard, Discover or debit card.
*	By Mail: 2 North 9th Street CPC-GENN1 Allentown, PA 18101-1175		Correspondence should be sent to: Business Accounts 827 Hausman Road Allentown, PA 18104-9392

Other important information on the back of this bill ‡



Bill Acct. No.	Due Date	Amount Due
12345-67891		Auto Pay





PPL ELECTRIC UTILITIES 2 NORTH 9TH STREET CPC-GENN1 ALLENTOWN, PA 18101-1175

Your Current Supplier Contact Info.

For questions regarding the generation and transmission	n
For questions regarding the generation and transmission portions of this bill, please contact your supplier at:	

 PPL Electric Utilities Business Accounts 827 Hausman Rd Allentown, PA 18104-9392 Phone: 1-888-220-9991 Option 4 pplelectric.com

Manage Your Account

Visit pplelectric.com for self-service options including:

-View your bill, payment, and usage history.

-Make a payment, set up a payment agreement. -Start/stop service.

-Enroll in paperless billing, automatic bill pay, budget billing.

-Report an outage, check outage status, and more. View your rate schedule at pplelectric.com/rates or call 1-888-220-9991, option 4 to request a copy.

General Information

Generation prices and charges are set by the electric generation supplier you have chosen. The Public Utility Commission regulates distribution rates and services. The Federal Energy Regulatory Commission regulates transmission prices and services.

PPL Electric Utilities uses about \$14.43 of this bill to pay state taxes and about \$60.41 is used to pay the PA Gross Receipts Tax.

Understanding Your Bill

Act 129 Compliance Rider - Charge to recover costs associated with Energy Efficiency and Conservation programs for customers as approved by the Public Utility Commission.

Storm Damage Expense Rider - A charge to recover eligible storm damage expenses that are not otherwise recovered through base rates.

Competitive Enhancement Rider - Charge to recover costs related to implementing the Public Utility Commission's retail market enhancement programs, including certain consumer education costs.

Customer Charge - Monthly basic distribution charge to cover costs for billing, meter reading, equipment, maintenance and advanced metering when in use.

Distribution Charge - Charge for the use of local wires, transformers, substations and other equipment used to deliver electricity to end-use consumers from the high voltage transmission lines.

1)
1)

_		e
Previous Balance	\$1,067.22	
Payment Received Feb 27, 2015 - Thank You!	-\$1,067.22	
Balance as of Mar 18, 2015		\$0.00
Charges for - PPL Electric Utilities (1-800-342-5	5775)	
General Service Rate: GS3 for Feb 11 - Mar 17		
Distribution Charge: Customer Charge 28.0 kW at \$4,19200000 per kW		
Customer Charge Rate Class	40.00	
Smart Meter Rider	$\begin{array}{r}117.38\\0.44\end{array}$	
Competitive Enhancement Rider	0.04	
Storm Damage Expense Rider	1.65	
System Improvement Charge at 3.15%	5.43	
Act 129 Compliance Rider	12.88	
PA Tax Adj Surcharge at -0.13300000% Supply Charge for Feb 11 - Mar 17	-0.24	
Transmission Charge		
8,704 kWh at 0.72800000¢ per kWh	63.37	
PA Tax Adj Surcharge at 0.00800000%	0.01	
Generation Charge:		
Capacity and Energy 8 704 kWb at 8 00450000¢ por kWb	782.88	
PA Tax Adi Surcharge at 0.0080000%	0.06	
Smart Meter Rider Competitive Enhancement Rider Storm Damage Expense Rider System Improvement Charge at 3.15% Act 129 Compliance Rider PA Tax Adj Surcharge at -0.13300000% Supply Charge for Feb 11 - Mar 17 Transmission Charge: 8,704 kWh at 0.72800000¢ per kWh PA Tax Adj Surcharge at 0.00800000% Generation Charge: Capacity and Energy 8,704 kWh at 8.99450000¢ per kWh PA Tax Adj Surcharge at 0.00800000% PA Tax Adj Surcharge at 0.00800000% PA Sales Tax	61.44	
Total PPL Electric Utilities Charges		\$1,085.34
Automatic Bill Payment on Apr 6, 2015		\$1,085.34
Account Balance		\$1,085.34

System Improvement Charge - A charge used to recover costs for repairing, improving, or replacing distribution facilities in order to provide safe, reliable, and efficient service.

Generation Charge - Charge for the production of electricity. Supply Charge - Charge for the electricity you receive either from PPL Electric Utilities or the Supplier you have chosen. The amount you pay per kilowatt-hour (kWh) may be a fixed or variable price.

kWh (Kilowatt-hour) - The basic unit of electric energy for which most customers are charged. The amount of electricity used by ten 100-watt lights left on for 1 hour. Consumers are usually charged for electricity in cents per kilowatt-hour.

Smart Meter Rider - Charge to recover costs associated with the Smart Meter Plan for customers as approved by the PUC. *Federal I.D. 23-0959590



Questions? Please call S Vi our Business Accounts S pp help line by Mar 31. 1-888-220-9991 Opt 4 businessaccounts@pplweb.com

Visit us online at pplelectric.com

Estimated Bill

Page 3
Due Date Amount Due

Auto Pay

Your Message Center cont'd (if applicable)	kWh Use By Meter						
	Reading Dates Previous/Present		Meter Number	Meter Constant	Meter Reading Previous/Present		Kilowatt Hours
	Feb 11	Mar 17	1234567	1	64002	72706	8704
	Days	Billed: 34				Total	8704

Understanding Your Bill cont'd (if applicable)

State Tax Adjustment Surcharge - Charge or credit on electric rates to reflect changes in various state taxes included in your bill. The surcharge may vary by bill component. Transmission Charge - Charge for moving high voltage electricity from a generation facility to the distribution lines of an electric distribution company.

Type(s) of Meter Readings: Actual - Reading by distribution company.

Estimated - Usage based on the weather and your past energy use.